American English

# First 3 Friends

مرجع زبان ایرانیان www.irLanguage.com **Activity Book** 


Susan lannuzzi



**OXFORD** 

of managements





این مجموعه با لوگوی مرجع زبان ایرانیان به مورت نشر برخط و حامل به ثبت رسیده است. کپی برداری از آن خلاف قانون، شرع و اخلاق است و شامل پیگرد خواهد شد.

Susan Iannuzzi
OXFORD
UNIVERSITY PRESS

### Level 3 Scope and sequence

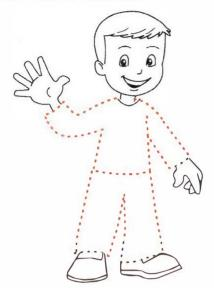
						mas men
T	opics & Objectives	Vocabulary	Structure	Values & Everyday English	Songs, Projects, & Explore	Phonics
1	<ul> <li>Hello</li> <li>(Introduction review)</li> <li>Talk about the days of the week</li> <li>Review the alphabet</li> <li>Review initial sounds</li> </ul>	Monday Tuesday Wednesday Thursday Friday Saturday Sunday	I'm What day is it? It's (Monday)	Being helpful  Can you help me, please?  Sure.	It's a nice day.  a—z song <b>Explore</b> : My Week	Revision  alphabet  initial  sounds
2 (50	Our School chool people and places)  • Ask about and identify people in school  • Ask about and identify places in school	classroom friend music room playground sandbox school bus seesaw teacher	What's this?  It's (a sandbox).  Who's this?  She's / He's  (a teacher).	Taking pride in your school  I love our school.  Yes, it's great.  The classroom looks great.	Listen Listen sh song Explore: Music	Digraph <b>sh</b> sheep shoes fish
3	<ul> <li>My Feelings</li> <li>Talk about feelings</li> <li>Ask about other people's feelings</li> </ul>	cold happy hot hungry sad thirsty scared sleepy	Are you (cold)? Yes, I am. No, I'm not.	Thinking of others  Look out!  Are you OK?  I think so.	If you're happy and you know it th song  Explore: Pets	Digraph <b>th</b> throw thumb bath
4	l Can Jump! (Abilities)  Talk about ability	catch climb draw jump run write read sing	I can (jump). I can't (sing).	Being modest Yours is, too. Good job!	I can jump.  My insect can climb  ch song  Project: Making a  number insect	Digraph <b>ch</b> chocolate beach kitchen
5	My Home (Rooms and objects)  • Describe a scene	bathroom bedroom dining room kitchen living room plant sofa	There is (a kitchen). There are (plants)	Appreciating nature  Don't break the plants,  I'll be careful.	Look at my house! a song Explore: Plants and flowers	CVC words with a cat hat mat


То	pics & objectives	Vocabulary	Structure	Values & Everyday English	Songs, Projects, & Explore	Phonics
6	My Room (Bedroom objects)  • Describe the location of objects in a room using prepositions	bed blanket closet pillow shelf in on under 1–20 (review)	Where is it?  It's in (the closet).  It's on (the bed).  It's under (the bed).	Keeping your room neat Let's make the bed. Please help me. That's better.	Put your hand on your head e song  Explore: Beds	CVC words with <b>e</b> jet net wet
7	Ask about quantity     Count the number of objects in a scene	beach bucket crab sandcastle sea shell spade umbrella	How many (shells) are there? There are (ten)	Telling the truth  We did it  We're sorry.	Ten umbrellas in the sun Sitting on the beach i song Project: Making an under-the-sea collage.	CVC words with i big dig wig
8	Let's Eat! (Foods)  • Describe what food people have	cheese chicken fish milk potato rice salad soup	She / He has (rice).	Respecting your elders Watch me. Go ahead. Now you try.	I love food! o song Explore: Breakfast Time	CVC words with • hop mop top
9	Festival Fun!  • Talk about other people's ability	acrobat bicycle clown drum juggler parrot tent	She / He can (climb) It can (sing)	Keeping places clean Please pick that up Throw it away.	Let's all go to the festival u song  Explore: The Circus	CVC words with <b>u</b> bun run sun
10	Ask about people and identify their jobs	doctor farmer firefighter nurse pilot police officer singer taxi driver	Is she / he (a doctor)? Yes, she / he is. No, she / he isn't.	Being safe  Wait It's not safe.  It's safe now.  Let's cross	How are you today?  Bean plant, bean plant  Project: Growing a  bean plant	Review

# Thello

Lesson 1

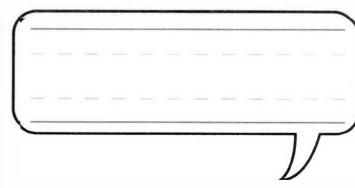
1 Trace and color.





2 Draw yourself. Write and say.






1 Trace and say. Draw.

onday	
uesday	مرجر لناق امرائيان ،
Wednesday	
hursday	
riday	
aturday 🐼	
Sunday	

#### 1 Match and say.













#### 1 Look and choose. Draw.













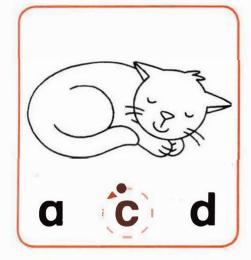
1 Trace and draw.


I'm at school.


I'm at none.




#### 1 Circle.




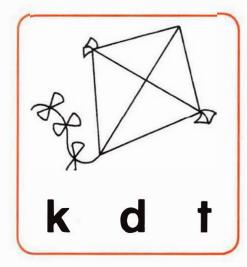
















#### Review

1 Say and group.



Tuesday
Thursday

Friday Saturday

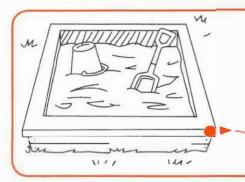
Monday Wednesday



## Our School

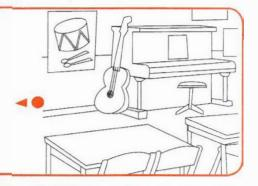
Lesson 1

#### 1 Match and say.



music room


sandbox

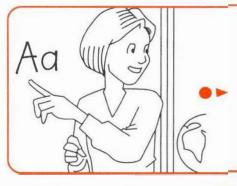




playground

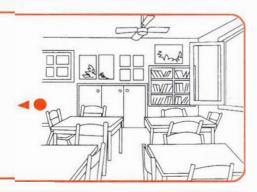
school bus






teacher

classroom





seesaw

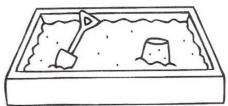
friend



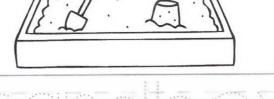
#### 1 Say and join.



Match and write. Color.



It's a



Jig •-

It's




seesaw

sandbox

It's a







It's

#### 1 Look and choose. Draw.




#### The classroom looks great!














#### 1 Say and trace. Match.








#### 2 Count and say. Write.



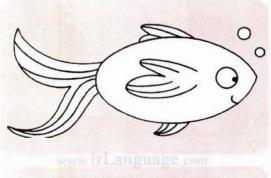


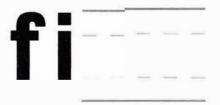


1 Circle sh. Trace and write.



2 Write and say.










#### 1 Find and say. Circle.



# 3 My Feelings

Lesson 1

1 Circle and say.



1 Match and write.



·I'm

happy



sleepy

I'm

sad



hungry

I'm

www.irLanguage.com



I'm

Look and write.

Yes No

Are you cold?





Are you thirsty?



Are you hot?



Are you sad?



#### 1 Look and choose. Draw.
















1 Look and say. Write.

#### rabbit insect horse








2 Say and trace.






1 Circle th. Trace and write.





2 Write and say.










#### Review

1 Find and match. Say.



2 Look and say. Draw.



### Unit I Can Jump!

1 Match and say.

run •

climb ••

jump••

draw.

write.

catch

read ••

sing ••

Lesson 1



















1 Write and draw.

catch read jump climb

I can

I can't

1 Look and say. Write.

#### can can't






I\_\_\_catch.


I\_\_\_sing.


I \_ \_ climb.

#### 1 Look and choose. Draw.



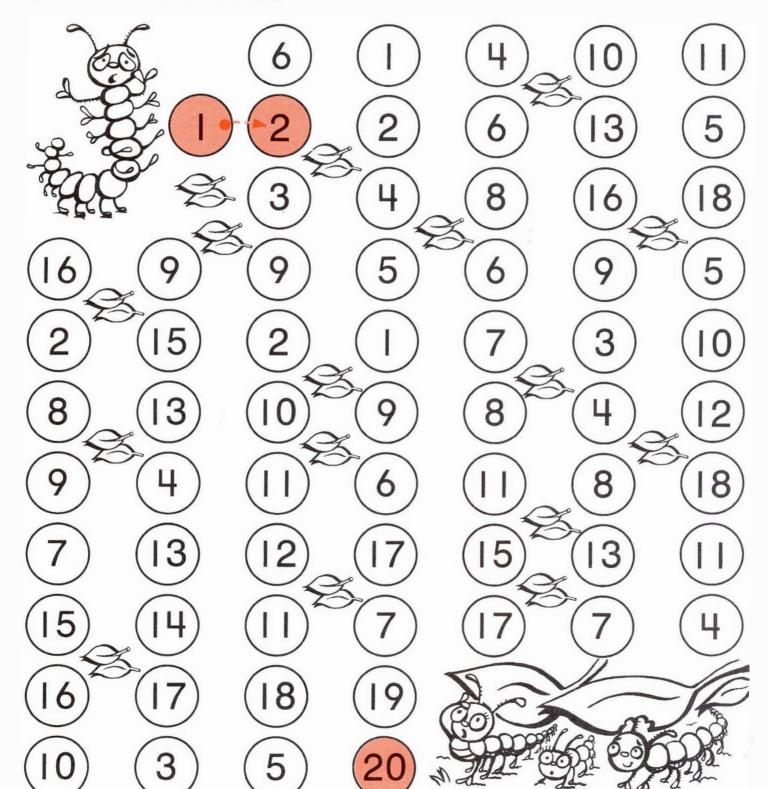




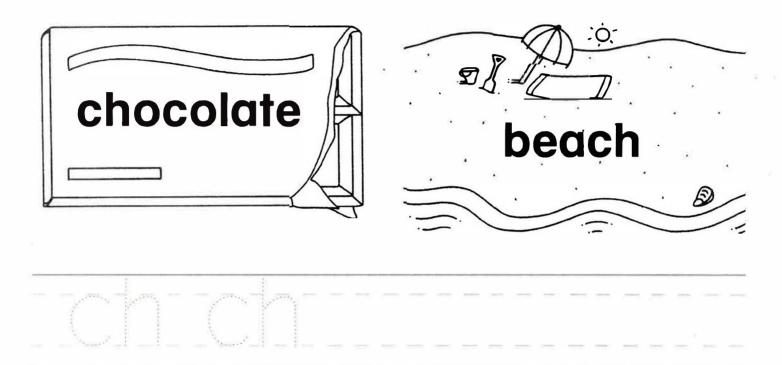




#### 1 Follow the numbers.



1 Circle ch. Trace and write.



Write and say.





kiten

#### 1 Say and join.


















































# 5 My Home

Lesson 1

1 Match and circle.





plant living room



dining room sofa



plant kitchen



living room bedroom



dining room living room



plant TV 1 Read and draw.












bedroom

dining room

2 Draw and say.

My home

1 Look, read and circle.



There's a sofa.

There's a TV.

There's a chair.

There's a plant.

There's a table.

There's a doll.

Yes

No

Yes

No

Yes

No

Yes

No

Yes


No

Yes

No

#### 1 Look and choose. Draw.












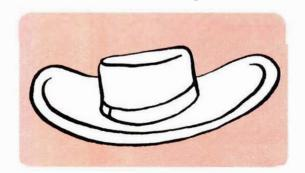
1 Read and draw. Color.
This plant is big.
It is green.

This plant is small.
It is purple.

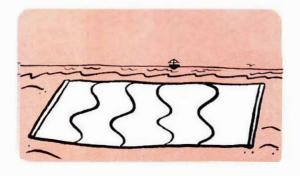
1 Trace and write.



# 2 Write and say.










## Review

1 Count and write. Say.



bedroom

bathrooms

dining room

TVs

kitchens


sofas

living rooms

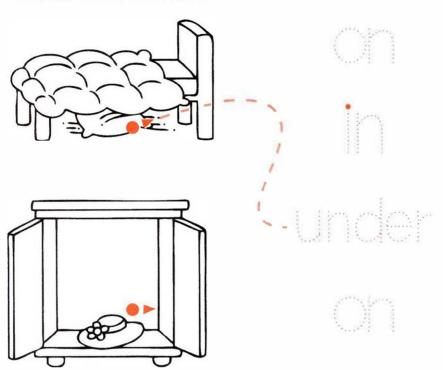
plants


Write and say.

# bed blanket shelf pillow closet



1 Trace and match.



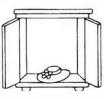


2 Write. Ask and answer.



It's

the bed.



It's \_\_\_\_ tl

the closet.



It's \_

the table.




It's \_\_\_\_

the sofa.

Look, read, and write.

## in on under

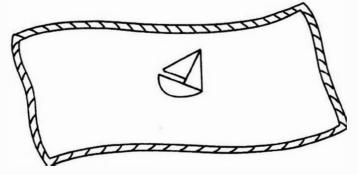
# sofa jacket mat



The boat is \_\_\_\_\_ the \_\_\_\_



The boat is \_\_\_\_\_ the \_\_\_\_.



The boat is \_\_\_\_\_ the \_\_\_\_

#### 1 Look and choose. Draw.











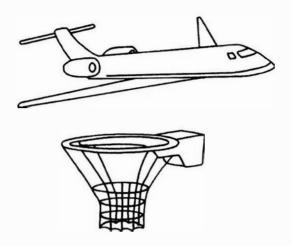




- 1 Read and match. Write.
  - My bed is a boat.
- 2 My bed is under a table.
- 3 My bed is a car.
- 4 My bed is in a tree.

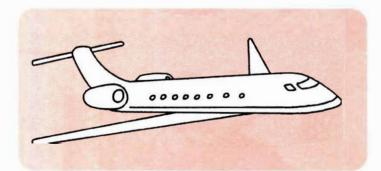


1 Trace and write.

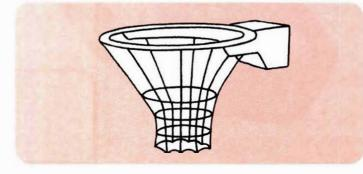




Write and say.




t j e




e t n

## Review

## 1 Find and say. Circle.











# On Vacation

Lesson

1 Write and say.

# umbrella shell crab beach sandcastle sea














#### 1 Count and write.
















1 Join the dots.



2 Look, read, and write.

How many sandcastles are there?


There are \_\_\_\_\_ sandcastles.

#### 1 Look and choose. Draw.











1 Color and say.

beach yellow sea blue crab red
shells orange octopus purple umbrella green




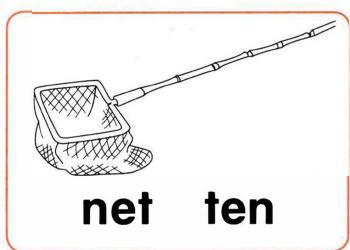




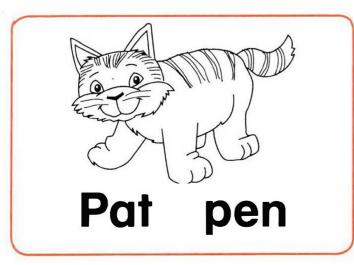
#### 1 Circle.















## Review

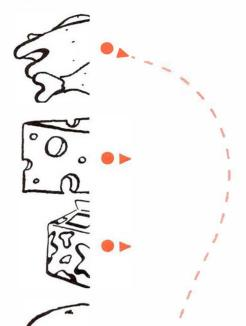
### 1 Match and color.



# 8 Let's Eatl

Lesson 1

1 Match.



fish

soup

milk

salad



potato

cheese

rice



















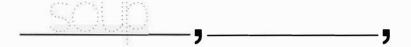


1 Look, read, and write.


# chicken salad soup fish cheese rice



# She has



and \_\_\_\_\_.

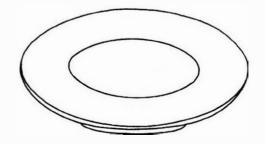


# He has


and .

2 Draw and say.

I have ...



- 1 Read and match. Write.
- I She has two sandwiches.
- 2 He has two sandwiches.
- 3 She has five potatoes.
- 4 He has four potatoes.



1 Look and choose. Draw.











1 Read and say. Draw.

I'm Ben.

I have chicken and potatoes.

I'm Meg.
I have fish and rice.








1 Trace and write.







## 2 Write and say.







o p h


p o m

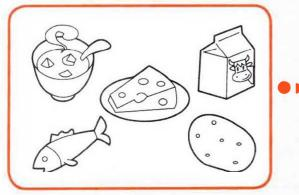
# Review


#### 1 Look and match.






















1 Write and say.

# acrobat bicycle clown tent drum juggler parrot














and\_

1 Read and circle.



She can sing. Yes





He can climb. Yes

No



She can jump. Yes

No



He can catch. Yes

No

Write and draw.

I can

1 Read and match. Write.

I She can draw.



2 He can't climb.



3 She can't run.






4 He can catch.



5 She can kick.







#### 1 Look and choose. Draw.











1 Read and write.

www.irLangnage.com

# drum juggler bicycle clown parrot



She is a

She has a




He is a


He is on a

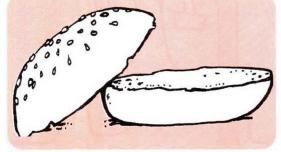
He can play a

#### 1 Trace and write.



## 2 Write and say.








## Review


## 1 Look, order, and write.













# Unit 10 Jobs

Lesson 1

#### 1 Write and trace.












#### 1 Circle and say.













#### Read and circle.



He is a firefighter. Yes No





He is a farmer. Yes

No



She is a singer. Yes No



He is a nurse.

Yes No



She is a juggler. Yes

No



She is a doctor. Yes

No

#### 1 Look and choose. Draw.













- 1 Read and match. Write.
  - I The bean is in the jar.
- 2 Water the bean.
- 3 Put the jar in the window.
- 4 Look at the plant!




1 Say and match the rhyming words.



## Review


## 1 Look, order, and write.








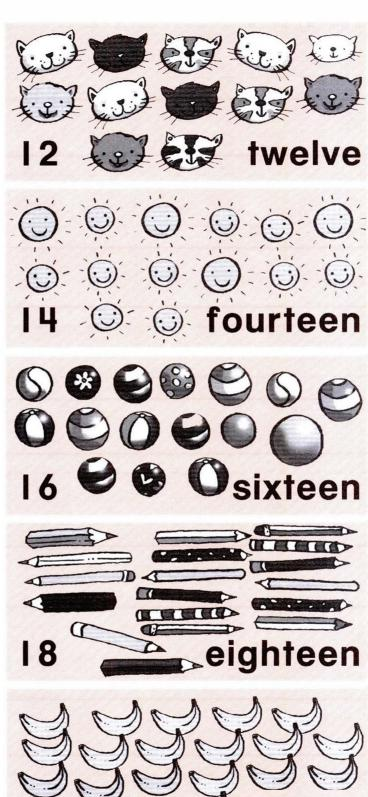









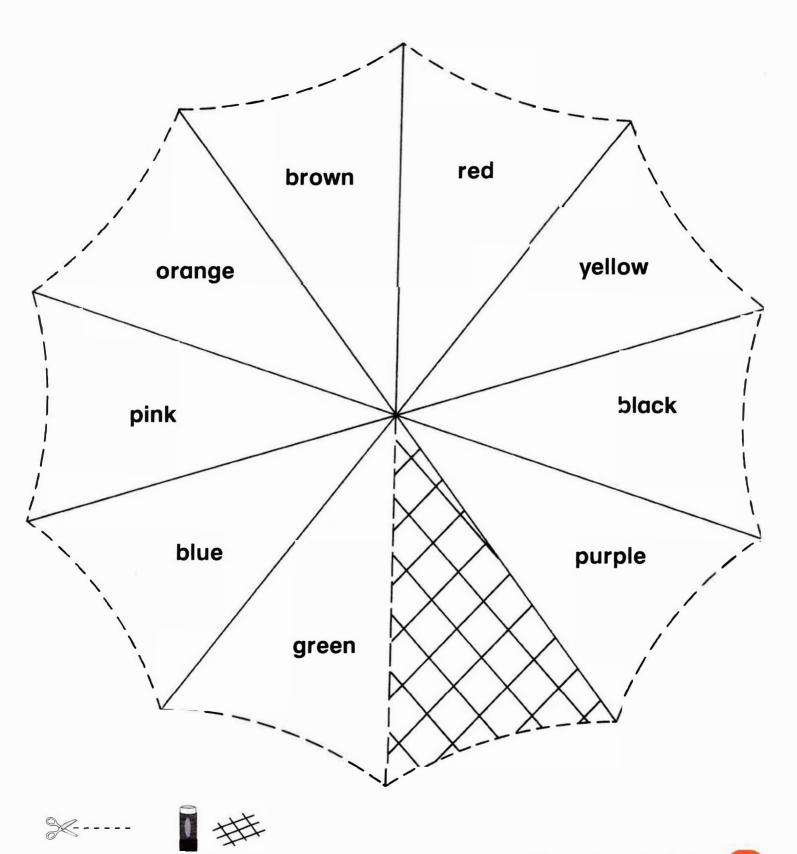




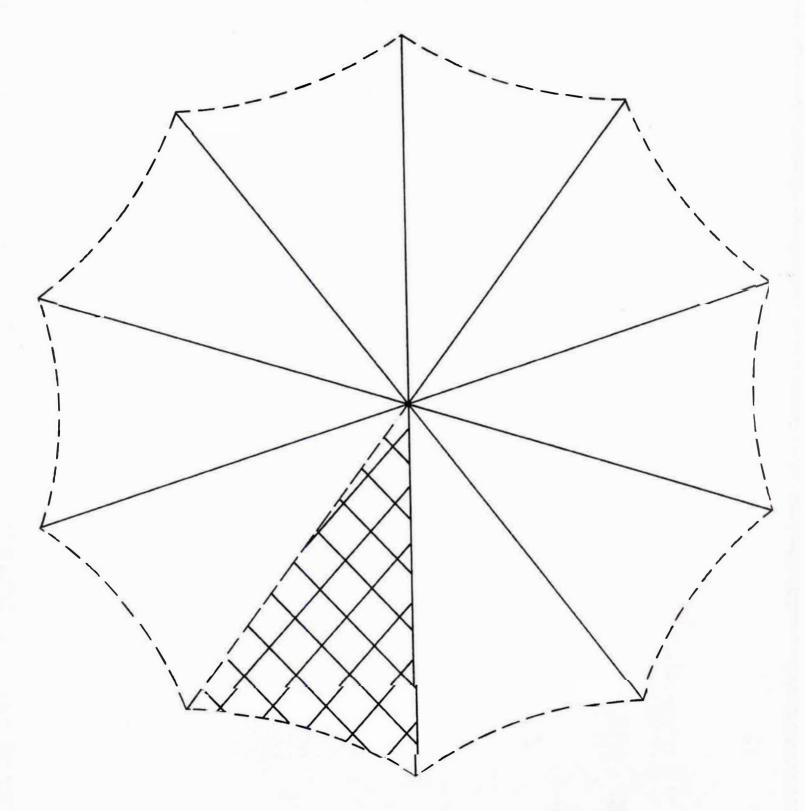
# Writing Grid



# Make a Beach Umbrella



- 1 Color, cut out, and glue the template to make your umbrella.
- 2 Attach your umbrella to a stick, pencil, or straw, using sticky tape or modelling clay.





# Songs

#### Unit 1

#### Lesson 2

Monday, Tuesday, Wednesday, Thursday, Friday, Saturday, Sunday. It's a nice day! It's Monday.

#### Unit 2

#### Lesson 2

Listen... Listen... What's this? What's this? It's the school bus! It's the school bus!

Listen... Listen... What's this? What's this? It's the playground! It's the playground!

Listen... Listen... What's this? What's this? It's the music room! It's the music room!

Listen... Listen... Who's this? Who's this? It's the teacher! It's the teacher!

#### Unit 3 Lesson 2

If you're happy and you know it, clap your hands.

If you're happy and you know it, clap your hands.

If you're happy and you know it,

And you really want to show it,

If you're happy and you know it, clap your hands.

If you're sad and you know it, stamp your feet.

If you're sad and you know it, stamp your feet.

If you're sad and you know it, And you really want to show it,

If you're sad and you know it, stamp your feet.

#### Unit 4

#### Lesson 2

I can jump.
I can climb.

I can sing and count to five.

I can throw.

I can kick.

I can catch and run and hide.

#### Lesson 5

My insect can climb. My insect can crawl. My insect is long. Now it's like a ball!

My insect can count.

Can you see?
It has all the numbers.
Count them with me:

One... two... three... four... five...

#### Unit 5

#### Lesson 2

Look at my house! Look at my house!
It has a dining room.
It has a bathroom.
It has a bedroom and a lamp.
Look at my house! Look at my house!
It has a living room.

It has a sofa and a plant.

#### Unit 6

It has a kitchen.

#### Lesson 2

Put your hand on your head.
Put your hand on your nose.
Put your hand on your leg.
Put your hand on your toes.
Put your hand in your bag.
Put your hand in the air.
Put your hand under your book.
Shake your hands everywhere!

#### Unit 7

#### Lesson 2

Ten umbrellas in the sun,
There's a color for everyone.
Let's look and see.
Blue for you; purple for me.
Yellow, orange, green and red.
Sun is shining,
Hide your head!

#### Lesson 4

Sitting on the beach, looking at the sea.

What's under the water? Come, look with me.

Fish! Shells! An octopus! Can you see?

Sitting on the beach, looking at the sea.

What color are these things? Come, look with me.

Blue! Green! And purple, too! Can you see?

#### Unit 8

#### Lesson 2

Salad and soup, Chicken and cheese. I love food! Let's eat, please! Fish and potatoes, Milk and rice. I love food! Yummy! It's nice.

#### Unit 9

#### Lesson 2

#### (Chorus)

Let's all go to the festival. Let's all go to the festival. Let's all go to the festival. What can you see?

I can see an acrobat.
I can see an acrobat.
I can see an acrobat.
He can jump and climb
(Chorus)
I can see a juggler.

I can see a juggler.
I can see a juggler.
She can throw and catch.
(Chorus)

I can see a clown. I can see a clown. I can see a clown. He can play a drum.

#### Unit 10 Lesson 2

How are you today?
How are you today?
I'm not very well.
Is the doctor on the way?
How are you today?
How are you today?
Thanks to the doctor,
I can play!

#### Lesson 5


Bean plant, bean plant, Grow, grow, grow! Water and sun, Grow, grow, grow! (repeat)

مرجع زبان ایرانیان www.irLanguage.com

## first for English, first for fun, first for young children

First Friends is a three-level course that makes the first years of learning English motivating and fun.

- The special phonics program is ideal for building letter-recognition skills and letter formation.
- Everyday English is taught through the context of important social values such as learning to share.
- Practical cross-curricular lessons link with other subjects such as math and science.
- Engaging activities focus on making connections and seeing patterns, improving critical thinking skills.



#### Oxford > making digital sense



- Student Book with Student Audio CD featuring songs, stories and everyday English
- Activity Book
- Split editions A & B: Student Book + Activity Book + Student Audio CD
- Teacher's Book
- Picture Cards
- Class Audio CD
- Oxford iTools: Digital Classroom Resources

