OXFORD

# Third Edition Solutions

# Intermediate

Teacher's Guide

**Christina de la Mare** Katherine Stannett Jeremy Bowell Tim Falla Paul A Davies

# **Introduction to Solutions Third Edition**

### A note from the authors

Welcome to *Solutions Third Edition*. Teachers' responses to *Solutions* and *Solutions Second Edition* have been overwhelmingly positive. *Solutions Third Edition* has evolved, based on teacher feedback, whilst retaining the key features that teachers value in the *Solutions* series:

- engaging topics and texts
- a strong focus on exam topics and tasks
- a clear structure, with easy-to-follow lessons that always have an achievable outcome
- a familiar teaching and learning approach with plenty of extra practice material
- a guided and supported approach to speaking and writing

In the course of extensive research carried out for the new edition, we spoke to scores of teachers and asked them how we could improve the course.

In response to their requests, we have:

- provided 100% new content
- included a Listening lesson in every unit which will develop your students' listening skills
- included a Word Skills lesson in every unit which explores the grammar of key vocabulary and includes dictionary-based exercises
- addressed mixed ability, with extra support for all levels and suggested extension activities in the Teacher's Guide
- increased the amount of language recycling and included a *Recycle!* activity to consolidate grammar students have studied earlier in the course
- provided added flexibility with a bank of Culture lessons with supporting DVD documentary clips at the back of the Student's Book and extra activities on the Classroom Presentation Tool

*Solutions Third Edition* has benefited from collaboration with teachers with extensive experience of teaching and preparing students for exams. We would like to thank Christina de la Mare for sharing her expertise in writing the procedural notes in the Teacher's Guide.

We are confident that the result is a forward-thinking and modern course that will prepare your students for the future and provide you with all the support that you need. We hope that you and your students enjoy using it!

Tim Falla and Paul A Davies

### The components of the course

### Student's Book

The Student's Book contains:

- a four-page *Introduction Unit*, revising grammar and vocabulary
- nine topic-based units, each covering eight lessons
- five *Exam Skills Trainer* sections providing exam preparation and practice
- two *B2 Exam Skills Trainers* providing B2-level exam preparation and practice
- ten Vocabulary Builders with practice and extension
- ten *Grammar Builder* and *Grammar Reference* sections with further practice and a full grammar reference
- nine *Culture* lessons with linked documentary DVD clips

Strategy boxes appear throughout to provide advice on specific skills and how best to approach different task types. There are Strategy boxes for listening, speaking, reading and writing.

### Workbook

The Workbook mirrors and reinforces the content of the Student's Book. It offers:

- further lesson-by-lesson practice of the language and skills taught in the Student's Book
- more listening practice
- five *Exam Skills Trainer* sections providing further practice of typical exam tasks
- two *B2 Exam Skills Trainers* providing B2-level exam preparation and practice
- nine *Unit Reviews* to develop students' awareness of their progress
- Self-checks with *I can* ... statements at the end of every *Unit Review* to promote conscious learner development
- five Cumulative Reviews for Units I-1, I-3, I-5, I-7 and I-9
- Functions Bank and Writing Bank
- a Wordlist
- an irregular verbs list

Students can download the Workbook Audio from www.oup.com/elt/solutions. The Workbook Audio is also available on the Workbook Audio CDs in the Teacher's Pack.

### Student's Book and Workbook e-Books

*Solutions Third Edition* e-Books provide all the content from the Student's Books and Workbooks, with extra features to support your students' learning:

- Built-in audio allows students to access the course audio straight from the page.
- Students can slow down the audio to hear every word clearly.
- The listen, record, compare feature helps students practise their pronunciation.
- Built-in video in the Student's Book e-Book gives you the option of setting video homework for your students.

• Automatic marking in the Workbook e-Book lets students check their progress independently and saves precious class time.

### **Teacher's Pack**

This pack provides everything you need to teach successful lessons with *Solutions Third Edition*. The pack includes:

- Essentials Teacher's Book answer keys and audio scripts for both the Student's Book and the Workbook
- A Teacher's Resource Disk which contains:
  - 47 photocopiable activities
  - nine DVD worksheets with keys and scripts
  - Teacher's Guide: full teaching notes with ideas in every lesson for extra / alternative activities, suggestions on how to adapt material for strong and weak learners, and extension activities for fast finishers
  - Twenty-first Century Skills Projects
  - Course Test Audio, which can be played on your computer or on a CD player
- Workbook Audio CDs

### **Class Audio CDs**

The Class Audio CDs contain all the listening material from the Student's Book, including recordings of all the reading texts from the Student's Book.

### **Course Tests**

The tests are available in editable and ready-to-use formats. They include:

- two Short Tests per unit, A and B versions
- a longer Progress Test for every unit, A and B versions
- three Cumulative Tests for Units 1–5, 6–9 and 1–9, A and B versions

All tests are fully editable, so you can adapt them to match your students' needs.

### **Course DVD**

The Course DVD provides teachers and students with 45 educational and informative DVD clips to extend the theme and topic of the Student's Book Culture lesson. The Course DVD includes the following resources for Elementary, Pre-Intermediate, Intermediate, Upper-Intermediate and Advanced:

- one documentary-style DVD clip for every Student's Book Culture lesson
- worksheet and teaching notes with background notes, answer key and script for every DVD clip
- optional subtitles in English

### **Classroom Presentation Tool**

Deliver heads-up lessons with the Classroom Presentation Tool. Class audio, video and answer keys, as well as your teaching notes, are available online or offline, and updated across your devices.

- one documentary-style DVD clip for every Student's Book Culture lesson
- optional lesson openers additional lead-in activities to motivate students and recycle language
- optional lesson closers quiz-style round-up activities to consolidate what students have learned in the lesson

• optional task support – for example, useful language or extra ideas to help students complete classroom tasks

### Student's and Teacher's Websites

- The Student's Website provides the Workbook Audio (www.oup.com/elt/solutions).
- The Teacher's Website provides further resources and reference material (www.oup.com/elt/teacher/solutions).

## Solutions Third Edition and exam preparation

### Student's Book

The Student's Book includes five *Exam Skills Trainers* designed to familiarise students with the task-types for most exams. Additionally, there are two *B2 Exam Skills Trainers* providing B2-level exam preparation and practice.

These sections provide strategies and exam techniques to give students the skills they need to tackle exam tasks with confidence.

Each section provides practice of all the skills that students will need to demonstrate in most exams: use of English, listening, reading, speaking and writing.

### Workbook

Every other unit in the Workbook is followed by a doublepage exam section to practise tasks for both oral and written exams. Work in class can be followed up with tasks done as homework. There is also practice of B2-level exam tasks at the back of the Workbook.

The audio for Workbook listening tasks is on the Workbook Audio CDs or can be downloaded from www.oup.com/elt/ solutions.

### Teacher's Guide

The Student's Book *Exam Skills Trainers* and *B2 Exam Skills Trainers* are accompanied by full procedural notes with advice and tips for exam preparation.

### A tour of the Student's Book

As well as the Introduction Unit, there are nine units in the Student's Book. Each unit has eight lessons (A–H). Each lesson provides material for one classroom lesson of approximately 45 minutes.



### Lesson A – Vocabulary

- Lesson A introduces the topic of the unit, presents the main vocabulary sets, and practises them through listening and other activities. The vocabulary is recycled throughout the rest of the unit.
- The unit map states the main language, skills and topic areas to be taught. It gives a visual reference to the skills pages and highlights the reference sections in each unit.
- *I can ...* statements in every lesson establish a clear learning objective.
- Vocabulary is presented in lexical groups which aids learning, memorisation and recall of new language.
- The *Recycle!* activity recycles a grammar structure students have learned earlier in the course using the vocabulary from the lesson.
- The lesson finishes with a speaking task giving further personalised practice of the lesson vocabulary.



### Lesson B – Grammar

- Lesson B presents and practises the first main grammar point of the unit. The new language is presented in a short text or other meaningful context.
- There are clear grammar tables and rules, and the grammar presentation is interactive. Students often have to complete tables and rules, helping them focus on the structures.
- *Look out!* boxes appear wherever necessary and help students to avoid common errors. *Learn this!* boxes present key information in a clear and concise form.
- This lesson links to the *Grammar Builder* and *Grammar Reference* at the back of the book, which provides further explanations with examples and more practice.
- There is always a supported final speaking activity for students to apply what they've learned in a productive task.



### Lesson C – Listening

- Lesson C follows a comprehensive and systematic syllabus to improve students' listening skills.
- Lessons start with a vocabulary focus.
- There is a focus on one key sub-skill per lesson to allow extensive development and practice of listening skills.
- Each lesson has a listening strategy, focused on the sub-skill.
- The second part of the lesson allows students to apply the sub-skill to an exam-like listening task.
- Lessons end with a speaking task.




### Lesson D – Grammar

- Lesson D presents and practises the second main grammar point of the unit.
- The grammar presentation is interactive: students often have to complete tables and rules, helping them focus on the structures.
- *Learn this!* boxes present key information in a clear and concise form.
- This lesson links to the *Grammar Builder* and *Grammar Reference* at the back of the book, which provides further explanations with examples and more practice.
- A final speaking activity allows students to personalise the new language.




### Lesson E – Word Skills

- Lesson E provides extensive practice of word building, phrasal verbs and dictionary skills.
- Vocabulary is introduced in the context of a short text.
- Students learn the grammar of key vocabulary and develop their understanding of the language they are learning.
- A Dictionary Work activity encourages learner autonomy. Learning tips help students with self-study.



### Lesson F – Reading

- Lesson F contains the main reading text of the unit.
- It covers two pages although it is still designed for one lesson in class.
- The texts are up-to-date and engaging and link to the topic of the unit.
- The text recycles the main grammar and vocabulary points from the unit.
- Important new vocabulary is highlighted in the text and practised in a follow-up activity in the lesson and in the corresponding Workbook lesson.
- All reading texts have been recorded and are on the Class Audio CDs.



### Lesson G – Speaking

- Lesson G gives carefully staged supported practice of common exam speaking tasks.
- Lessons start with a vocabulary focus and also provide Key Phrases for the speaking task.
- A Speaking Strategy gives practical advice on how to approach the speaking task.
- Students listen to and analyse recorded models for language, ideas and how best to approach a speaking task. They are then well prepared to do the speaking task themselves.
- The *Functions Bank* at the back of the Workbook is an essential reference resource and offers an effective way to learn language in functional sets.




### Lesson H - Writing

- Lesson H takes a structured approach to writing and prepares students for a wide range of writing exam tasks.
- The lesson always begins by looking at a model text or texts and studying the language and structure.
- Students learn and practise Key Phrases.
- In the final writing task, students are given support (prompts / ideas) to produce their own writing
- A *Writing Bank* in the Workbook provides models of typical exam writing task types and guidance on structure and language to use.

leading	Listening	Use of English	7. Complete the certainer using the words below. There are
Roam Ne dags When making backings to paragraph cycle will reach to load to that generations and generation formation load of the tags of the sentence, by words and our affermatic	From: Working Income Evolution of the contain language that is similar to work in other hand, our Evolution to the form sound by terms which limit, and out pair install models or phroms. That the speaker scenes to the options.	from Hodeg Pytica are tell set of an access, first obtained and office options that positions for the research. These sets all of the chaster is carbod. Decide which option-sound-closed in the carbod.	Theoremit is an end procedulation of the analytic should be already address in the above of the analytic should be a struct design of the structure of the structure of the structure of the structure of the structure of the structure of the structure of the structure of the structure of the structure of the structure of the structure of the structure of the stru
Read the charlogicalizes. Then wad the paragraph/selize and heading als-th Overse the leading which best matches/the paragraph.	<ol> <li>Read the sharings above. Then read the short-softwart and the question forces it: One as the consent answer (A-C).</li> <li>Wilket makes the other options (names)?</li> </ol>	<ol> <li>Read the strategy above. Then channel the access top first (R-C) to complete the bad.</li> </ol>	Exposition of the second
The solid parameters user to lease the length or much short filter point. If the drives to a transmiss the filter periods and filter solid. The solid results, driving of solid filters and the solid filter solid filters and the solid filter baseds. But it have a filter to solid part based of a filter solid filters and particular for the solid line solid filters and particular filters and the solid filters and the solid filters and the solid filters and the solid filters and the solid filters and the solid filter and the solid filters that the solid data filters are solid filters and the solid filters.	The second secon	Installs, interact in stage, and installs over the out of Way when the Minnet existence , the sample of two Hars. Without existence , the sample of two maps that the minnet of the maps of the maps installed and the maps of the maps of the maps installed and the maps of	8 Working pains, transpire the tribunating situation. Your heard from an order town is complete town by the theory hear hear works have the insureme histoletics. Goes itsn / two some advices. For each situation of the debaseing paintime. A debase contain disruptime: A debase contain paintime. A limit of painting situation. Situation of the debaseing paintime. A debase contain paintime. A debas
(in-C) with the paragraphs (i-5). There are two onlysis beadings.	Count publics that the bit lot and the time.	(A62) an activity which heigh them to relate in efficient forces, they will carry an during K. All of as here different carry of relating, and physical computer protocoles for "	Desprotected repeat the Speaking activity.
	<ul> <li>Emiliary and the advertise the result of the advertise of the</li></ul>	Image:	Reading Text Biology Text Biolog
The importance paper is paid in paid in the Againg the data is publics representing The conditioner for daparting Against in the Brage and panels in your life Londerg back can react and panels for life Contemport the registric and incompose Contempose the registric and incompose Contempos	A the United as an Inform of United United     Byte many complexity of U.S.     Check as desperifying it.     Butters (Also postate)     A is a Destroyed     A sub-transition     A sub-transition     A sub-transition     A sub-transition	<ul> <li>students, Naze Kond &amp; tycingtis studies which opert data to gain insighten? The Tochkologica a sport and gain time, if the source advices and/or following.</li> <li>With the Sagest quest for time, There</li> <li>With the Sagest quest for time, There</li> <li>With the Sagest quest for time and only prevail.</li> <li>With clutters and ong prevail her, due meets.</li> </ul>	

### **Exam Skills Trainer**

- There are five *Exam Skills Trainers* (after units 2, 4, 6, 8 and 9) in the Student's Book. There are two *B2 Exam Skills Trainers* at the back of the Student's Book.
- Each *Exam Skills Trainer* and *B2 Exam Skills Trainer* incudes exam tasks for use of English, listening, reading, speaking and writing.
- Each *Exam Skills Trainer* and *B2 Exam Skills Trainer* provides students with the language, strategies and exam skills they need to achieve success.
- The topics of the *Exam Skills Trainers* and *B2 Exam Skills Trainer* relate to the topics of the previous two units.



### **Culture Bank**

- The Culture Bank consists of 9 ready-to-use culture lessons linked to the topic and language of the main unit.
- Each Culture lesson is supported by a DVD documentary clip with accompanying worksheets.

### Solutions Third Edition Classroom Presentation Tool

### Deliver heads-up lessons with the Classroom Presentation Tool.


Engage your students in your blended learning classroom with digital features that can be used on your tablet or computer, and connected to an interactive whiteboard or projector.

Play audio and video at the touch of a button and launch activities straight from the page. These easy-to-use tools mean lessons run smoothly.

Answer keys reveal answers one-by-one or all at once to suit your teaching style and the highlight and zoom tools can be used to focus students' attention.

Take your Classroom Presentation Tool with you and plan your lessons online or offline, across your devices. Save your weblinks and notes directly on the page – all with one account.

Use lesson openers, lesson closers and task support to motivate students, consolidate learning, and support students to complete classroom tasks.



Example screens taken from iPad iOS version