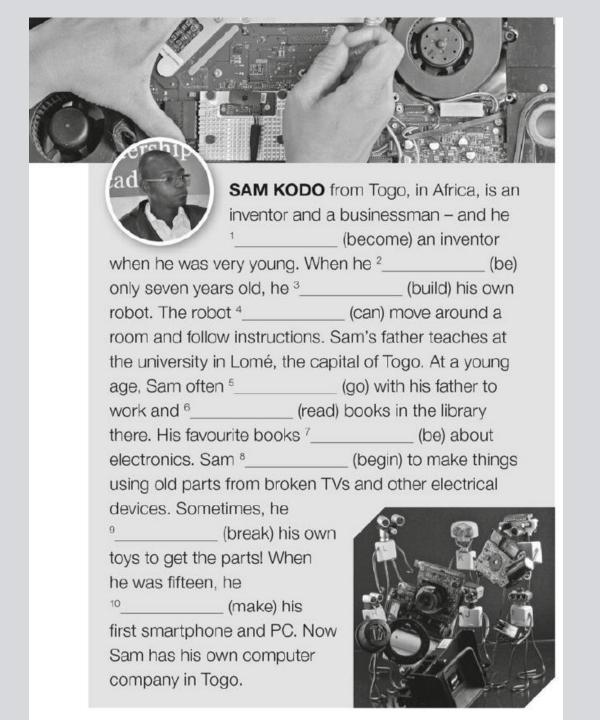
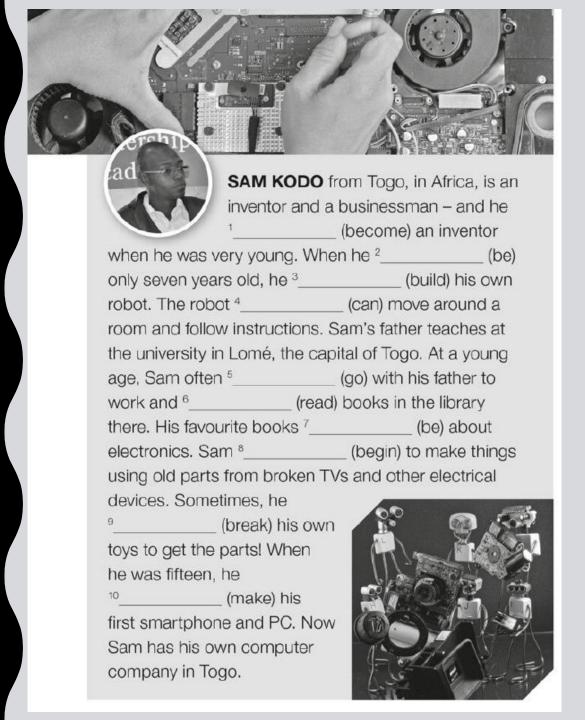
SOLUTIONS ELEMENTARY 4 UNIT 7: DIGITAL WORLD

PEGAH BAHOJB GHASEMI



1 Complete the text. Use the past simple affirmative form of the irregular verbs in brackets.





- I became
- 2 was
- 3 built
- 4 could
- 5 went
- 6 read
- 7 were
- 8 began
- 9 broke
- 10 made

	I taked a lot of photos yesterday.
2	I did my homework this morning.
3	We speaked to the teacher earlier.
4	I had cereal for breakfast.
5	You comed home late last night.
6	My grandfather fighted in World War 2.

- 2 In some of these sentences, the past simple form is incorrect. Underline the incorrect verbs and write the sentence correctly. Tick the correct sentences.
 - 1 I taked a lot of photos yesterday.
 - 2 I did my homework this morning.
 - 3 We speaked to the teacher earlier.
 - 4 | had cereal for breakfast.
 - 5 You comed home late last night.
 - 6 My grandfather fighted in World War 2.

I I took a lot of photos yesterday.

2 √

3 We spoke to the teacher earlier.

4 🗸

- 5 You came home late last night.
- 6 My grandfather fought in World War 2.

	Complete the sentences with the past simple affirmative form of the verbs below. All the verbs are irregular.						
b	uy catch	draw	dream	fall	find	see	think
1	1 When I was at the beach, I a picture of a face in the sand.						a picture of a
2	She's in hospital because she off her horse.						off her horse.
3	He presents for all of his family.						
4	She about her answer for a long time				a long time		
	before spe	eaking					
5	5 My friend a gold ring at the bottom of a				e bottom of a		
	swimming pool.						
6	They		the last bus home at midnight.				
7	She		about becoming a film star.				
8	The teach class.	er		_ me	using	g my s	smartphone in

3	Complete the sentences with the past simple affirmative form of the verbs below. All the verbs are irregular.							
	bı	uy catch	draw	dream	fall	find	see	think
	1 When I was at the beach, I a picture of a face in the sand.							a picture of a
2 She's in hospital because she off her l							off her horse.	
	3	He presents for all of his family.						
4 She about her answer for a long time					a long time			
	5	My friend	e speaking. end a gold ring at the bottom of a ming pool.					
	6		hey the last bus home at midnight.					
	7	She about becoming a film star.						
		8 The teacher me using my smartphone in class.						

- I drew
 2 fell
 3 bought
 4 thought
 5 found
- 6 caught
- 7 dreamt / dreamed
- 8 saw

Which of the verbs also has a regular past simple form?

- 4 Write sentences in the past simple affirmative. Some verbs are regular and some are irregular.
 - 1 we / see / an interesting film / last night
 - 2 | / travel / around Japan / last summer
 - 3 my brother / bring / home / a cat / yesterday
 - 4 I/get/a good grade/last term
 - 5 my cousins / arrive / a few minutes ago
 - 6 the lesson / finish / an hour ago
 - 7 I / cook / dinner / yesterday evening
 - 8 my parents / teach / abroad / ten years ago

1	Write sentences in the past simple affirmative. Some are regular and some are irregular.	verbs					
		I We saw an interesting film last					
1	1 we / see / an interesting film / last night	night.					
	2 / travel / around Japan / last summer	2 I travelled around Japan last					
	my brother / bring / home / a cat / yesterday	summer.					
		3 My brother brought home a cat					
	4 I/get/a good grade/last term	yesterday.					
	5 my cousins / arrive / a few minutes ago	4 I got a good grade last term.					
		5 My cousins arrived a few minutes					
	6 the lesson / finish / an hour ago						
		ago.					
	7 I / cook / dinner / yesterday evening	6 The lesson finished an hour ago.					
		7 I cooked dinner yesterday evening.					
	my parents / teach / abroad / ten years ago	-					
	-	8 My parents taught abroad ten years					
		ago.					

5 Choose six irregular verbs from the words below. Write six true sentences about yourself. Include some of the time expressions from exercise 4. be become begin buy come do find get go have read see take



WHAT DO YOU SEE?



WHAT DO YOU SEE?


WHAT'S
HER
PROBLEM?

WHAT DO YOU DO IF YOU HAVE GOT COMPUTER PROBLEMS?

CAN YOU FIX THEM YOURSELF?

HAVE YOU GOT A FRIEND OR SOMEONE AT SCHOOL WHO CAN HELP?

- 1 SPEAKING Work in pairs. Which of these problems have you experienced while using a computer? Can you think of any others? Which problem is the most annoying, in your opinion?
 - a You've forgotten your password.
 - **b** The Wi-Fi connection is very slow.
 - c You can't access the internet.
 - d The computer is running very slowly.
 - e The computer crashes and you lose your work.





Your PC ran into a problem that it couldn't handle, and now it needs to restart.

You can search for the error online: HAL_INITIALIZATION_FAILED



Your PC ran into a problem that it couldn't handle, and now it needs to restart.

You can search for the error online: HAL_INITIALIZATION_FAILED

Crash



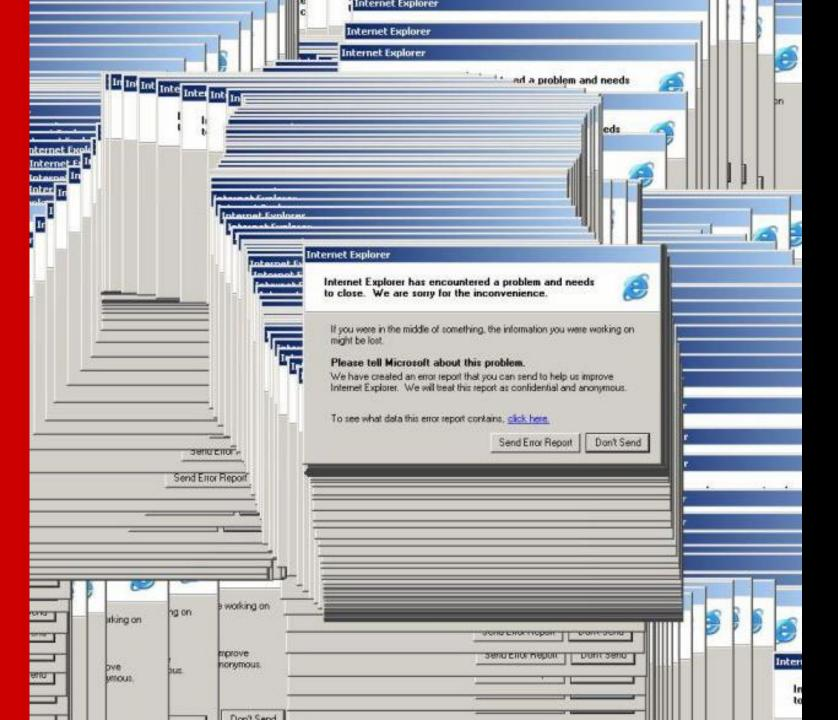
Your PC ran into a problem that it couldn't handle, and now it needs to restart.

You can search for the error online: HAL_INITIALIZATION_FAILED

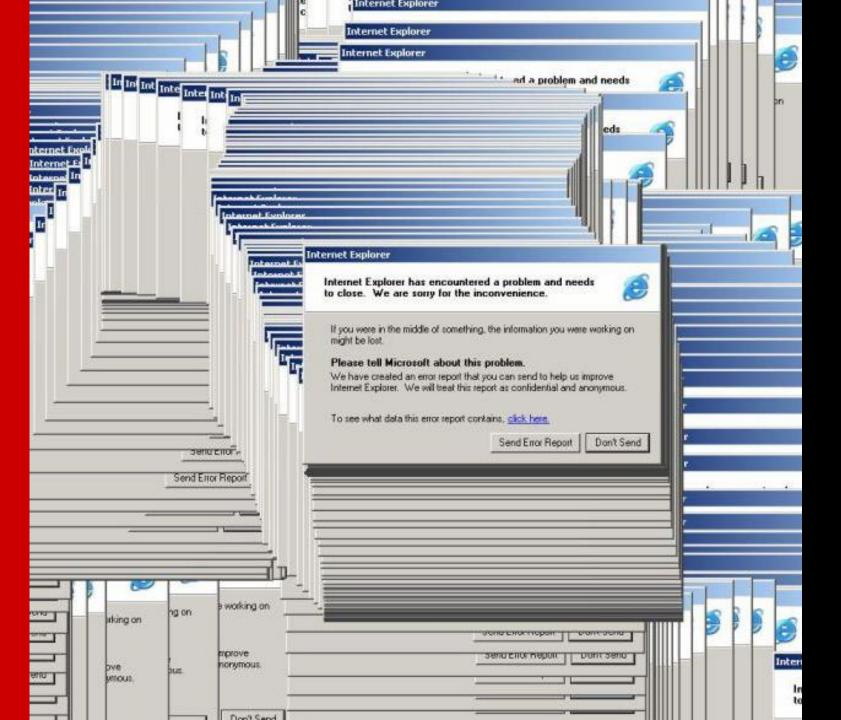
Crash

(when a computer suddenly stops working)





computer freezes



computer freezes

(when things on the screen stop moving and the mouse and keyboard stop working)



restart





restart

(to turn off a computer and then turn it on again — one of the first things we do when we have problems with a computer)

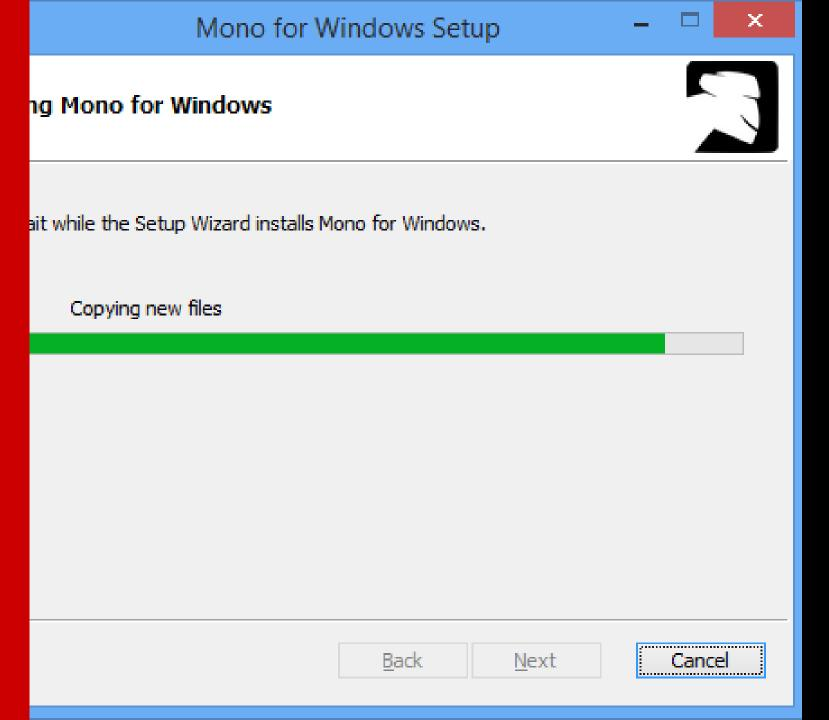





access




access (the opportunity or right to use or to see something)





install



install

(to put a new program onto a computer)

Windows

computer is low on memo

tore enough memory for programs tly, save your files and then close o programs.

Windows

computer is low on memo

tore enough memory for programs tly, save your files and then close o programs. not having enough memory

Windows

computer is low on memo

tore enough memory for programs tly, save your files and then close o programs. not having enough memory

(when a computer disk is full and cannot save or store any more information)

DO YOU KNOW HOW TO CONNECT A NEW PRINTER TO A COMPUTER?

DO YOU KNOW HOW TO CONNECT A NEW PRINTER TO A COMPUTER?

TO CONNECT A NEW PRINTER TO A COMPUTER, FOLLOW THE INSTRUCTIONS.

DO YOU KNOW HOW TO CONNECT A NEW PRINTER TO A COMPUTER?

TO CONNECT A NEW PRINTER TO A COMPUTER, FOLLOW THE INSTRUCTIONS.

INSTRUCTION: A DIRECTION OR ORDER.

2 VOCABULARY Complete the instructions for setting up a printer. Circle the correct verbs.

Setting up your new printer

- Take your new printer out of the box and 'remove / install all packaging.
- Turn on / Connect the printer to the power source.
- ▶ ³Install / Turn on the printer. (The green light flashes.)
- Download / Connect the printer to your computer with the cable.
- Upload / Install the printer software, and follow / delete the on-screen instructions.
- 7 Remove / Restart your computer.
- *Enter / Visit the printer website and *download / scan the operating instructions.

2 VOCABULARY Complete the instructions for setting up a printer. Circle the correct verbs.

Setting up your new printer

- Take your new printer out of the box and 'remove / install all packaging.
- Turn on / Connect the printer to the power source.
- ▶ ³Install / Turn on the printer. (The green light flashes.)
- Download / Connect the printer to your computer with the cable.
- 5 Upload / Install the printer software, and 6 follow / delete the on-screen instructions.
- ⁷ Remove / Restart your computer.
- * Enter / Visit the printer website and * download / scan the operating instructions.

Iremove

2 Connect

3 Turn on

4 Connect

5 Install

6 follow

7 Restart

8 Visit

9 download

Listening Strategy

When you are listening to a set of instructions, it can help if you can first identify the steps. You can do this by identifying sequencing words (e.g. *first of all, secondly, then,* etc.). This will make it easier to understand the detail when you listen again.

WHAT WORDS DO WE OFTEN USE WHEN WE GIVE INSTRUCTIONS TO SHOW ORDER?

WHAT WORDS DO WE OFTEN USE WHEN WE GIVE INSTRUCTIONS TO SHOW ORDER?

words like: first of all, secondly, then, etc.

LOOK AT THE PICTURE AND PUT THEM IN THE CORRECT ORDER.



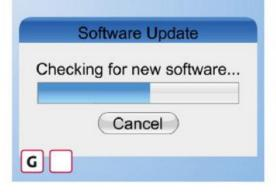












Network Connection	X
Choose a network	
Home Modem	ıll
Н	

3 3.20 Read the Listening Strategy. Then listen to the instructions. Number the pictures (A–H) in the correct order.



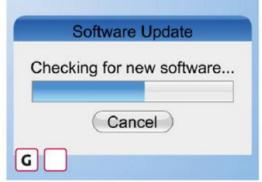


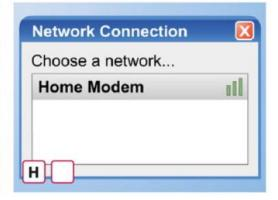












1 C / 2 E / 3 A / 4 B 5 F / 6 H / 7 D / 8 G

WHAT ARE THE WORDS BELOW? WHAT DO THEY DO?

after that finally first of all next now secondly then thirdly to start off with

WHAT ARE THE WORDS BELOW? WHAT DO THEY DO?

Sequencing words after that finally first of all next now secondly then thirdly to start off with

Sequence words are words that help us understand the order of events that are happening.

4 3.20 VOCABULARY Check the meaning of the sequencing words below. Then listen again. Which sequencing words did you hear that marked the start of each new stage?

Sequencing words after that finally first of all next now secondly then thirdly to start off with

4 3.20 VOCABULARY Check the meaning of the sequencing words below. Then listen again. Which sequencing words did you hear that marked the start of each new stage?

Sequencing words after that finally first of all next now secondly then thirdly to start off with

first of all; secondly; thirdly; then; next; after that; finally





WHAT IS A
COMPUTER
HELP DESK?



WHAT IS A COMPUTER HELP DESK?

A service that people can phone when they have computer problems.

5 (a) 3.21 Listen to three conversations with a computer Help Desk. In each conversation, how many steps are there in the instructions: 3, 4 or 5?

5 (3.21) Listen to three conversations with a computer Help Desk. In each conversation, how many steps are there in the instructions: 3, 4 or 5?

Conversation I There are 5 steps: I check the cable; 2 go to 'settings'; 3 click on network; 4 choose the network; 5 enter your password Conversation 2 There are 4 steps: I double click on the recycle bin; 2 find documents; 3 drag the files onto the desktop; 4 drag the documents into the folder

Conversation 3 There are 3 steps: I take out the memory stick; 2 plug it into a different USB port; 3 plug in a different stick and see if the computer recognises it





Cables

6 3.21 Listen again and circle the correct words.

Conversation 1

- 1 The woman asks the man to check the power source / cable behind the computer.
- 2 At first the man forgets his password / office network.

Conversation 2

- 3 The woman finds the missing files in the recycle bin / on the desktop.
- 4 The man tells the woman to drag the documents / recycle bin into the folder.

Conversation 3

- 5 Ben can't use his memory stick / computer.
- 6 Sally works in room 240 / 204.

6 3.21 Listen again and circle the correct words.

Conversation 1

- 1 The woman asks the man to check the power source / cable behind the computer.
- 2 At first the man forgets his password / office network.

Conversation 2

- 3 The woman finds the missing files in the recycle bin / on the desktop.
- 4 The man tells the woman to drag the documents / recycle bin into the folder.

Conversation 3

- 5 Ben can't use his memory stick / computer.
- 6 Sally works in room 240 / 204.

I cable

2 password

3 in the recycle bin

4 documents

5 memory stick

6 204

7 SPEAKING Work in pairs. What computer problems have you had? How did you solve them?

I forgot my password. I had to make a new one.

7B

Past simple (affirmative): irregular

started using them.

Many people say that Ada Lovelace 1______ (be) the first ever computer programmer. She was born in 1815 and 2______ (begin) to get interested in mathematics when she was a child. As a young adult, she 3_____ (meet) Charles Babbage, another mathematician. He

of the first computers), and Ada and Babbage 5_____

the machine and also ⁷_____ (make) her own notes

about it. She 8_____ (think) a lot about the future of

computers. This was over a hundred years before people

(become) friends. She 6_____ (read) a lot about

Many people say that Ada Lovelace 1_____ (be) the first ever computer programmer. She was born in 1815 and ²_____ (begin) to get interested in mathematics when she was a child. As a young adult, she 3_____ (meet) Charles Babbage, another mathematician. He 4_____ (build) a large machine for doing maths (one of the first computers), and Ada and Babbage 5_____ (become) friends. She 6_____ (read) a lot about the machine and also ⁷_____ (make) her own notes about it. She 8_____ (think) a lot about the future of computers. This was over a hundred years before people started using them.

- I. Was
- 2. Began
- 3. Met
- 4. Built
- 5. Became
- 6. Read
- 7. Made
- 8. Thought

2 Complete the sentences with the past simple form of the verbs below.

begin build buy find have read send speak

- 1 A million people _____ a PC at home.
- **2** Scientists _____ to use the World Wide Web.
- **3** People _____ the first iPhone from Apple.
- 4 People first ______ information using a new website called Google.
- 5 People first ______ to each other on a mobile phone.
- 6 Mark Zuckerberg and some friends _____ the website Facebook.
- 7 People ______ books and watched movies on iPads for the first time.
- 8 Ray Tomlinson _____ the first email.

2 Complete the sentences with the past simple form of the verbs below.

begin build buy find have read send speak

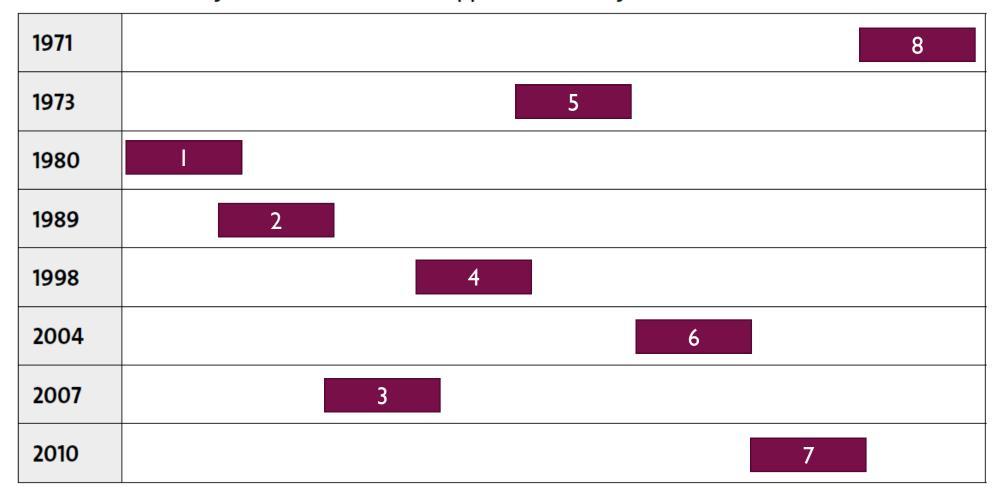
- 1 A million people _____ a PC at home.
- 2 Scientists ______ to use the World Wide Web.
- 3 People _____ the first iPhone from Apple.
- 4 People first _____ information using a new website called Google.
- 5 People first ______ to each other on a mobile phone.
- 6 Mark Zuckerberg and some friends _____ the website Facebook.
- 7 People ______ books and watched movies on iPads for the first time.
- 8 Ray Tomlinson _____ the first email.

- I. Had
- 2. Began
- 3. Bought
- 4. Found
- 5. Spoke
- 6. Built
- 7. Read
- 8. Sent

SPEAKING Work in pairs. Match the events in exercise 2 with the years below. Then cover the information and try to remember what happened in each year.

1971	
1973	
1980	
1989	
1998	
2004	
2007	
2010	

SPEAKING Work in pairs. Match the events in exercise 2 with the years below. Then cover the information and try to remember what happened in each year.



ASSIGNMENT: WORK BOOK 7C LISTENING PART(PAMPHLET)

DEADLINE: TUESDAY