

Prepare1a s5



WB

The classroom

7 Look at the picture and write the words. Use one, two, three, four and six.




ар	ple	books	boys	desk	girls	orange	pen	pencils	ruler	teacher
0	fou	ır books	3				5			
1			4	***************************************						
2			5				\$			

GRAMMAR alan

Write a or an.

0	а	blue book
1		orange pencil case
2		picture
3		green rubber
4		apple
5		red pen

PAGE 136

















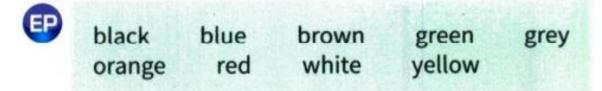








1 Match the colours to the words.



1 orange





Listen and check. Then repeat.




2 Say the colour, not the word!

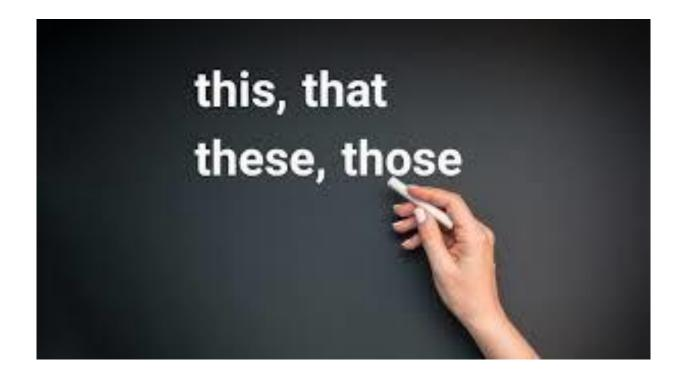
0 black yellow 5 orange 1 blue 6 red 7 white 2 brown 8 Yellow 3 green 4 grey

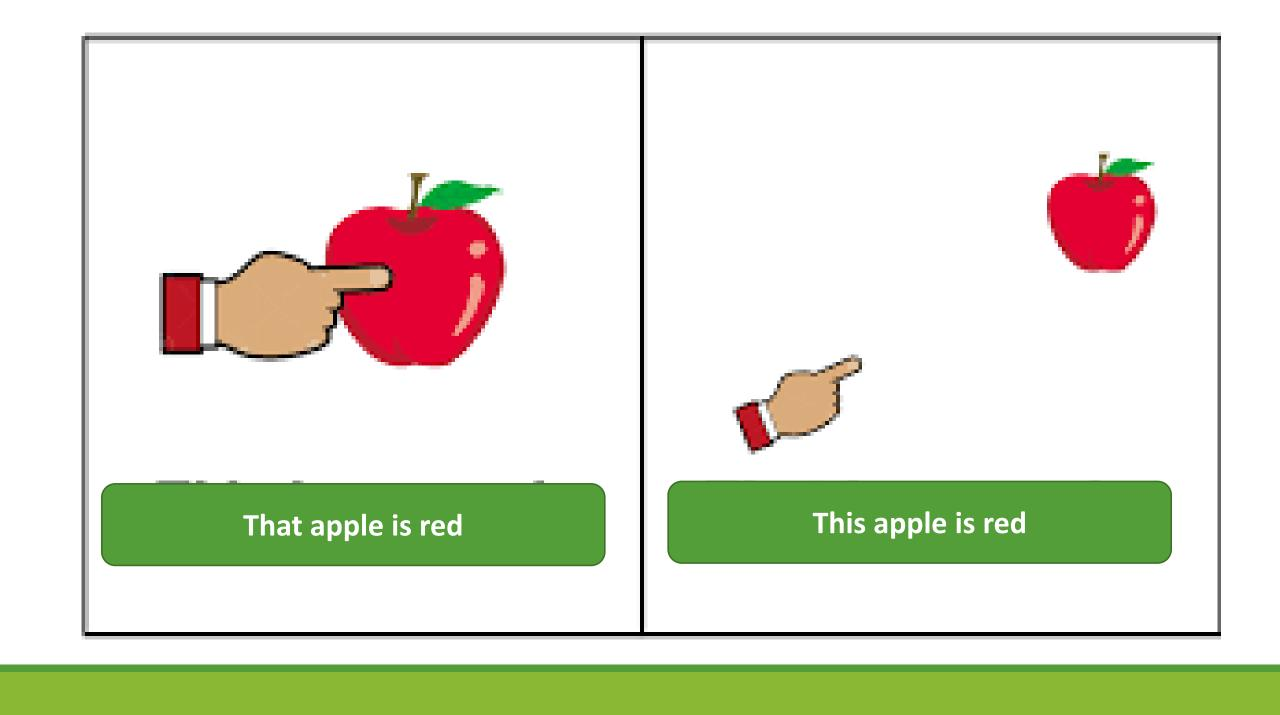
3 Write sentences.

The pencil is yellow.



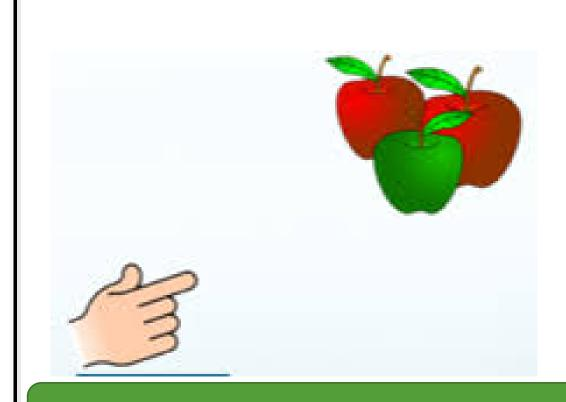
- 1. R-d
- 2. Gr—n
- 3. B-ac-
- 4. Y-llo-
- 5. O-an-e
- 6. -r-y
- 7. W-it-
- 8. Br--n





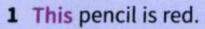


These apples are red and green



Those apples are red and green

1 Read the sentences. Match them to the pictures.



2 These pencils are orange.

3 That book is green.

4 Those books are blue.












2 Complete the sentences with this, that, these, those and a colour word.



O This desk is brown .



1 desk is .



2 pens are



3 pens are



4 ruler is .

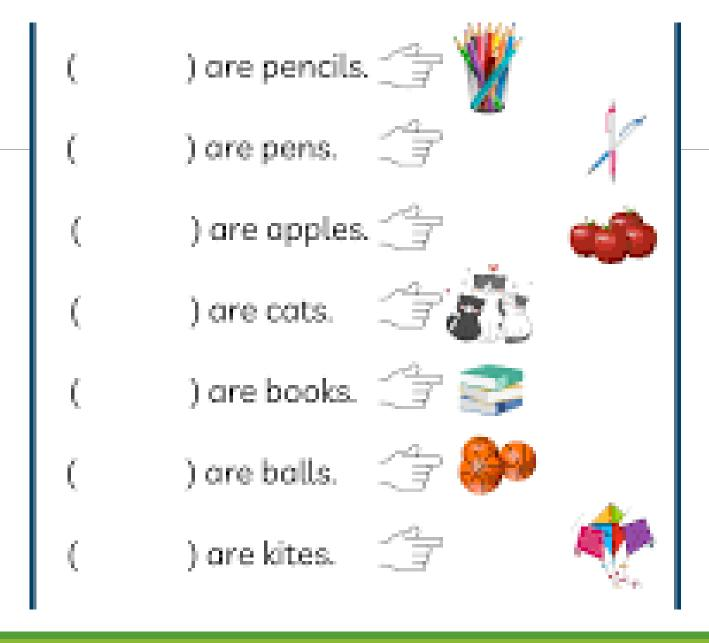


5 ruler is

3 Ask and answer about things in your classroom.

A: What colour are these books? A: What colour is that desk?

B: Blue. B: Brown.



HOMEWORK

- 1. Workbook page 6 exercise 8
- 2. Workbook page 7 exercise 3
- 3. Grammar reference and practice page 136
- 4. exercise 2