

Workbook, page 7

VO	C	ABULARY	Months	S				
1	Write the words in the right order.							
		April Augus January Ju November	uly June					
	1	January	7	7				
	2		8	3				
	3		9)				
	4		10)				
	5		11					
	6		12	2 December				





Find fourteen words. Write the words in the table.


f	0	u	r	р	e	n	g	r	е	e	n
t	е	а	с	h	e	r	а	р	r	i	1
m	0	n	d	а	у	у	e	l	T	0	w
s	е	v	е	n	j	u	n	e	r	e	d
t	h	u	r	s	d	а	у	b	0	0	k
j	а	n	u	а	r	у	е	1	g	h	t



numbers	colours	days	months	the classroo	
four					
				[

Pamphlet, page 7

1. Complete the bubbles.



2. Find eight more names.

Andy	Carla	Joe	Mel	Mickey
Millie	Molly	Mut	Ravi	



















Lecture1: Talk about your favorites. (colours-months- days- numbers)





WHEN IS YOUR BIRTHDAY?











What's your name? Where are you from?






















1

Match the things A-I in the photos to the words in the box.

bag camera chair dad phone photo students and friends table watch








Look at the photos again. Listen to the conversation and find Rosa, Joelle and Paolo.

Listen to the conversation again. Tick (1) the right answer.



- 1 Rosa
 - a I'm 11 today.
 - b I'm 12 today.
 - c I'm 13 today.






- 2 Paolo
 - a He's my dad.
 - b He's my teacher.
 - c He's my friend.



- 3 Joelle
 - a My number's 046 311 392.
 - **b** My number's 056 312 392.
 - My number's 056 123 923.







l'm your teacher. This is my book.







This is Raily. His hair is red.





This is Sally. Her bag is pink.





Look at the words and complete the table.

His bag's blue. This is my watch. Her bag's red. What's your phone number?

pronoun	determiner
I	my
You	1
He	2
She	3








I am a teacher.

You are students.





He is my dad.

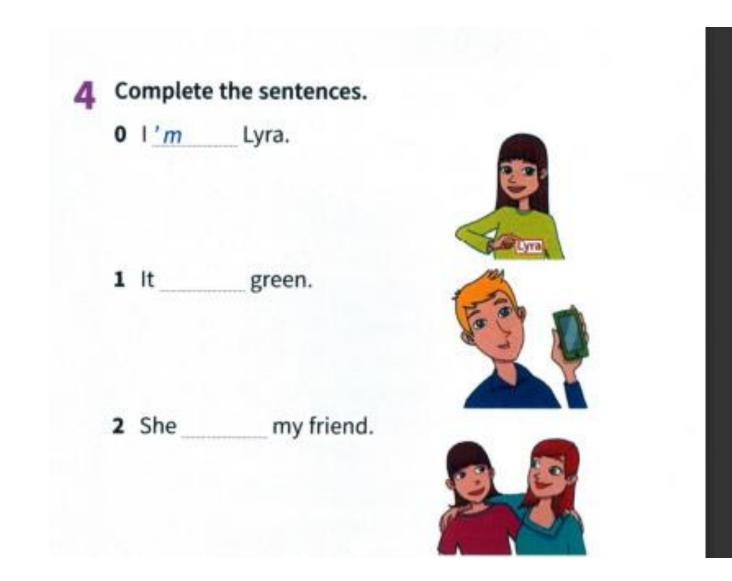
It is a laptop.

be singular O

3 Look at the purple letters in the sentences. Complete the table with the words in the box.

is	are	is	am	is
	2.2260			2.00

I'm Joelle	11_	Joelle
You're funny!	2 Yo	ufunny
She's my teacher.	3 Sh	e my teacher
He's my dad.	4 He	my dad.
It's new.	5 lt	new.





Work in pairs. Ask and answer about your phone numbers.

A: What's your phone number? B: It's ... What's your phone number? A: It's ...

Now tell the class about your friend's phone number.

His or her phone number's ...







Make a picture.

Talk to your partner about it. My name's Monika. I'm 13. This is my new school bag. It's red.



7 Play a game in groups of four. Put your pictures on the table. Take turns to speak.

Your name's Antonio. You're 12 and your football is black and white. Workbook pages 8-9 Grammar reference and practice page 137 exercises 1-2 Pamphlet page 8 Listening (pamphlet page 9) Lecture1